





### Building Early Sentences Therapy





Listen to Learn Homework Booklet



#### Set A — Laughing



The baby is laughing



The woman is laughing




The boy is laughing



The girl is laughing





The teddy is laughing



The man is laughing

#### Set A — Sitting



The man is sitting



The woman is sitting





The boy is sitting



The girl is sitting



The teddy is sitting




The baby is sitting



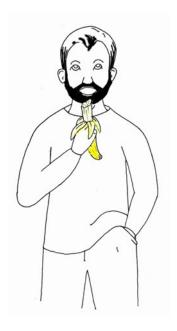
#### **Set C—Eating**





The man is eating an apple

The man is eating an orange



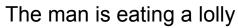



The man is eating a banana

The man is eating a carrot



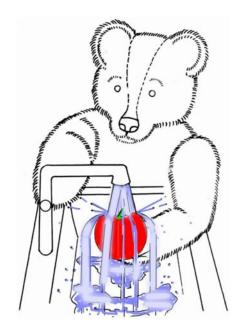




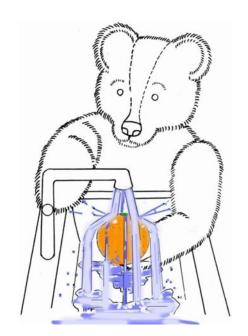


The teddy is eating a banana

#### Set C — Washing

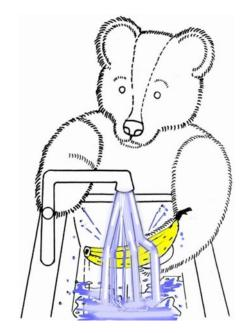


The teddy is washing an apple




The teddy is washing an orange






The teddy is washing a banana



The teddy is washing a carrot



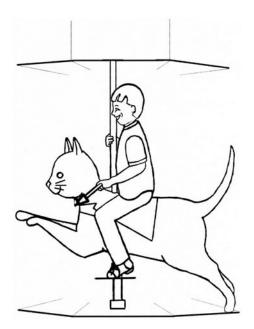
The teddy is washing a spoon



The teddy is washing a cup



#### Set D — Riding



The boy is riding a cat



The boy is riding a horse




The boy is riding a bike



The baby is riding a bike




#### Set D — Smelling



The baby is smelling an apple



The baby is smelling a flower



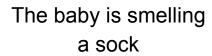
The baby is smelling an orange



The baby is smelling a banana









The baby is smelling a carrot



## Well Done!

# You looked and listened really well

You deserve a round of applause!



Cut out this star and stick it on your track

It goes on number 6. It looks like this:



